ASB Superannuation Master Trust ASB World Shares Fund

Fund Update for the quarter ending 31 March 2023 This fund update was first made publicly available on: 03 May 2023

What is the purpose of this update?

This document tells you how the ASB World Shares Fund has performed and what fees were charged. The document will help you to compare the fund with other funds. Smartshares Limited prepared this update in accordance with the Financial Markets Conduct Act 2013. This information is not audited and may be updated.

Description of this fund

To provide exposure to a portfolio of international equities. The number of years with negative returns are generally expected to be greater than for funds in the ASB Superannuation Master Trust which predominantly invest in income assets. There is a focus on cost effective management. The ASB World Shares Fund invests in a target investment mix of 100% growth assets.

Total value of the fund	\$8,752,588
Number of investors in the fund	231
The date the fund started	01/08/2000

What are the risks of investing?

Risk indicator for ASB World Shares Fund



The risk indicator is rated from 1 (low) to 7 (high). The rating reflects how much the value of the fund's assets goes up and down. A higher risk generally means higher potential returns over time, but more ups and downs along the way.

To help you clarify your own attitude to risk, you can seek financial advice or work out your risk profile at <u>http://www.sorted.org.nz/tools/investorkickstarter</u>

Note that even the lowest category does not mean a risk-free investment, and there are other risks that are not captured by this rating.

The risk indicator is not a guarantee of a fund's future performance. The risk indicator is based on the returns data for a 5 year period to 31 March 2023. While risk indicators are usually relatively stable, they do shift from time to time. The risk indicator will continue to be updated in future fund updates.

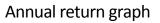
See the Product Disclosure Statement (PDS) for more information about the risks associated with investing in this fund.

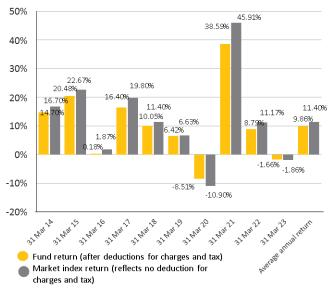
The risk indicator may not be a reliable indicator of the risk or returns that a fund is likely to experience in the future. For example, the risk indicator may be different if it was based on returns over a longer period.

How has the fund performed?

	Average over past five years	Past year
Annual return	-	
(after deductions for charges and tax)	7.62%	-1.66%
Annual return		
(after deductions for charges but before tax)	8.22%	-1.74%
Market index annual return		
(reflects no deduction for charges and tax)	8.63%	-1.86%

The market index return is the target investment mix asset allocation weighted sum of the asset class market index return, where the target investment mix and asset class market indices are each as described in the Statement of Investment Policy and Objectives (SIPO). Additional information about the market index is available on the offer register at disclose-register.companiesoffice.govt.nz (search for ASB Superannuation Master Trust).





This shows the return after fund charges and tax for each of the last 10 years ending 31 March. The last bar shows the average annual return for the last 10 years, up to 31 March 2023.

Important: This does not tell you how the fund will perform in the future.

Returns in this update are after tax at the highest prescribed investor rate (PIR) of tax for an individual New Zealand resident. Your tax may be lower.

What fees are investors charged?

Investors in the ASB World Shares Fund are charged fund charges. In the year to 31 March 2022 these were:

	% of net asset value	
Total fund charges ¹	0.58%	
Which are made up of:		
Total management and administration charges Including:	0.58%	
Manager's basic fee	0.35%	
Other management and administration charges	0.23%	
Total performance-based fees	0.00%	
Other charges	Description of how charge is calculated	
Administration fees	See below	

¹Total fund charges are exclusive of GST.

Investors may also be charged individual action fees for specific actions or decisions (for example, for withdrawing from or switching funds). See the ASB Superannuation Master Trust PDS for more information about those fees.

An administration fee may apply. If you are an ordinary member, you will pay an administration fee of 0.50% of the daily average balance of your account. If you are a specified member, the administration fee you pay (if anything) will depend on what has been agreed with your employer – please consult your employer for more information.

Small differences in fees and charges can have a big impact on your investment over the long term.

Example of how this applies to an investor

Jason had \$10,000 in the fund at the start of the year and did not make any further contributions. At the end of the year, Jason incurred a loss after fund charges were deducted of \$-166.00 (that is -1.66% of his initial \$10,000). Jason also paid \$49.59 in other charges.* This gives Jason a total loss after tax of \$-215.59 for the year.


*The amount of other charges you pay depends on whether you are an ordinary member or a specified member. Jason is an ordinary member and therefore pays an administration fee of 0.50% of the daily average balance of his account.⁺ If Jason were a specified member, the administration fee he pays (if any) depends on what we have agreed with his employer.

+ The administration fee that Jason paid for the year is \$49.59. This assumes that the daily average balance of his account is \$9,917.00.

What does the fund invest in?

Actual investment mix

This shows the types of assets that the fund invests in.



Target investment mix

This shows the mix of assets that the fund generally intends to invest in.

Cash and cash equivalents	0.00%
New Zealand fixed interest	0.00%
International fixed interest	0.00%
Australasian equities	0.00%
International equities	100.00%
Listed property	0.00%
Unlisted property	0.00%
Commodities	0.00%
Other	0.00%

Currency hedging

As at 31 March 2023 the fund's exposure to assets denominated in foreign currencies was 98%, of which 49% was hedged. This means the fund's unhedged foreign currency exposure was 50% of the net asset value of the fund. More information on our currency hedging policy can be found in the SIPO on the offer register at disclose-register.companiesoffice.govt.nz (search for ASB Superannuation Master Trust).

Top 10 investments

Nar	ne	Percentage of net asset value of the fund	Туре	Country	Credit rating (if applicable)
1	APPLE INC	4.98%	International equities	United States	
2	MICROSOFT CORP	3.87%	International equities	United States	
3	AMAZON COM INC	1.82%	International equities	United States	
4	NVIDIA CORP	1.30%	International equities	United States	
5	ALPHABET INC CAP STK CL A	1.19%	International equities	United States	
6	ALPHABET INC CAP CL C	1.09%	International equities	United States	
7	TESLA INC	1.08%	International equities	United States	
8	FACEBOOK INC COM USD CL A	0.91%	International equities	United States	
9	UNITEDHEALTH GROUP INC COM STK	0.84%	International equities	United States	
10	ASB Bank Account NZD	0.78%	Cash and Cash Equivalents	New Zealand	A-1+

The top 10 investments make up 17.86% of the fund.

Key personnel

This shows the directors and employees who have the most influence on the investment decisions of the fund.

Name	Current position	Time in current position	Previous or other position	Time in previous or other position
1 Nigel Annett	Investment Committee member	9 years, 0 months	Executive GM Corporate Banking, ASB Bank (current position)	4 years, 5 months
2 Adam Boyd	Investment Committee member	6 years, 10 months	Executive GM Personal Banking, ASB Bank (current position)	0 years, 9 months
3 Graeme Edwards	Investment Committee Chairman	3 years, 5 months	Investment Committee member	11 years, 3 months
4 Stephen Moir	Investment Committee member	2 years, 2 months	Director, Board of The Guardians of the NZ Superfund (previous position)	10 years, 11 months
5 John Smith	Investment Committee member	11 years, 10 months	Head of Asset Management, ASB Bank (current position)	10 years, 10 months

Further information

You can also obtain this information, the PDS for ASB Superannuation Master Trust, and some additional information from the offer register at <u>disclose-register.companiesoffice.govt.nz</u> (search for ASB Superannuation Master Trust).

Notes

Interests in the ASB Superannuation Master Trust (Scheme) are issued by Smartshares Limited, a wholly owned subsidiary of NZX Limited. Smartshares Limited has delegated to ASB Group Investments Limited (ASBGI), the former manager of the Scheme, certain investment management and administration functions in respect of the Scheme. Over time, Smartshares Limited will assume these functions from ASBGI through a transition process which may take several years. No person guarantees interests in the Scheme.